# Allermuir





## **Axyl Tables**

Design by Benjamin Hubert I LAYER

Axyl tables follow the same design typology and constructional values as the rest of the Axyl collection, featuring the distinct frame. A table for every occasion. Axyl Café & bistro tables are perfect for smaller gatherings while the dining tables suit larger groups and more formal settings.



Bistro Dining Height



Bistro High Tables



Dining Rectangular Tables



# Design Design by Benjamin Hubert I LAYER

Benjamin Hubert is an award-winning British design entrepreneur, and founder of creative agency, LAYER. LAYER is focused on experience-driven design for both the physical and digital worlds. Led by Benjamin and a growing creative team, LAYER is partnering with forward-thinking brands – including Nike, Pepsi, BMW, Samsung and Braun – to create products that will help define the way we live, work and communicate in the future.

Allermuir Axyl Tables

#### **Standard Features**

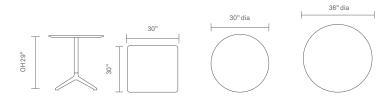
(\* - Selected models only)

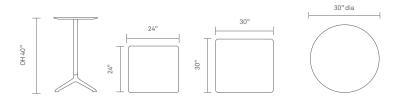
1" Laminate faced MDF core top

Cast aluminum base and aluminum center

Plastic glides with leveling adjustment

## **Dimensions**







## **Environmental Performance**

#### **Material Content**

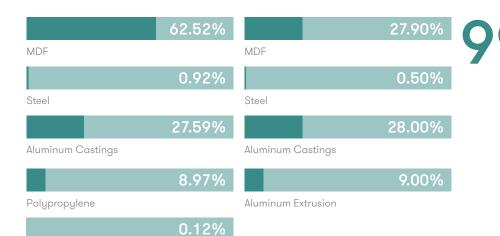
Components are constructed of the following

#### **Recycled Content**

Contains up to 65.40% of Recycled Material

#### Recyclability

The range is 99% recyclable



Nylon 6

Allermuir **Axyl Tables** 

## **Finish Options**

Laminate faced MDF core top with a clear edge profile

Table edge profile can be stained in Solid Black or Solid White

Cast Aluminum frame available in Black, White, Basalt, Sage, Peacock Blue, Coral, Stone or Pebble powder coat\*

#### Frame / Leg Finishes

















powder coat

powder coat

powder coat

Sage powder coat

Peacock Blue Coral powder coat powder coat

powder coat

powder coat

#### **Edge Stains**







Clear

Solid Black

Solid White

**Grade A Laminates** 









Mouse

Oak











Fog

Oiled

Walnut

Chocolate

Dark

Fossil

Black

Sarum Gray

Storm

White

Chestnut Woodline







White Ash



Ebony

Smoky

Brown Pear







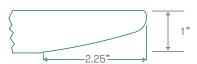
Natural Ash



Planked

Coffee Oak

**Edge References** 



#### **Ref Group Number 38**

HPL laminate over a 1" MDF core counter balanced. The edge is cut back with a chamfer. The edge is clear finish as standard or can be stained.